

## UNIVERSITY OF CAMBRIDGE INTERNATIONAL EXAMINATIONS General Certificate of Education Advanced Subsidiary Level and Advanced Level

**GEOGRAPHY** 9696/32

Paper 3 Advanced Human Options

May/June 2010

**INSERT** 

1 hour 30 minutes

## **READ THESE INSTRUCTIONS FIRST**

This Insert contains all the Figures referred to in the questions.

2

Fig. 1 for Question 1

Model linking agricultural change to inequalities between farmers

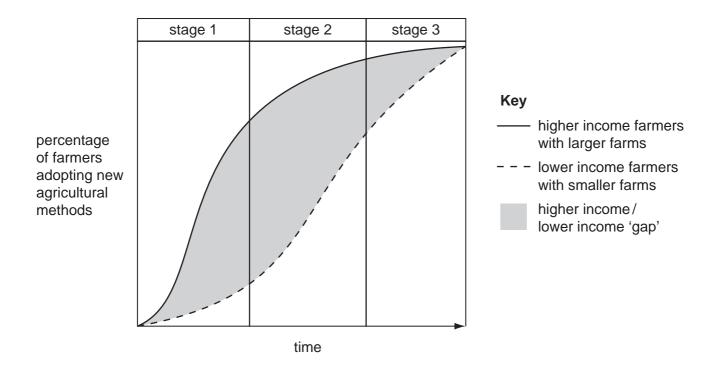
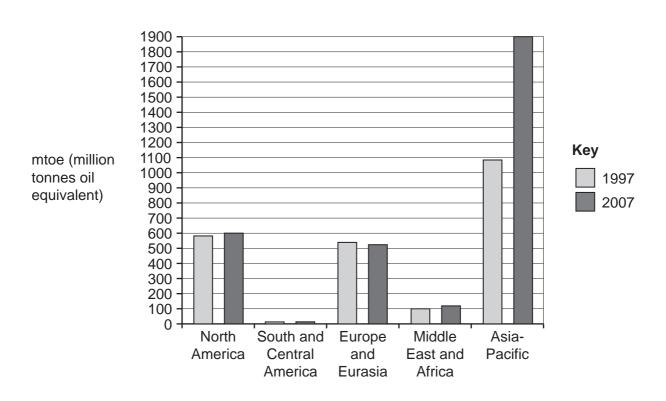


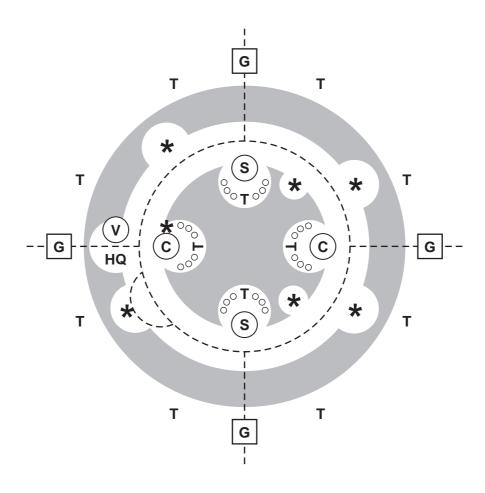
Fig. 2 for Question 3

Global consumption of coal, 1997 and 2007



A model for the management of national parks in the USA

Fig. 3 for Question 6



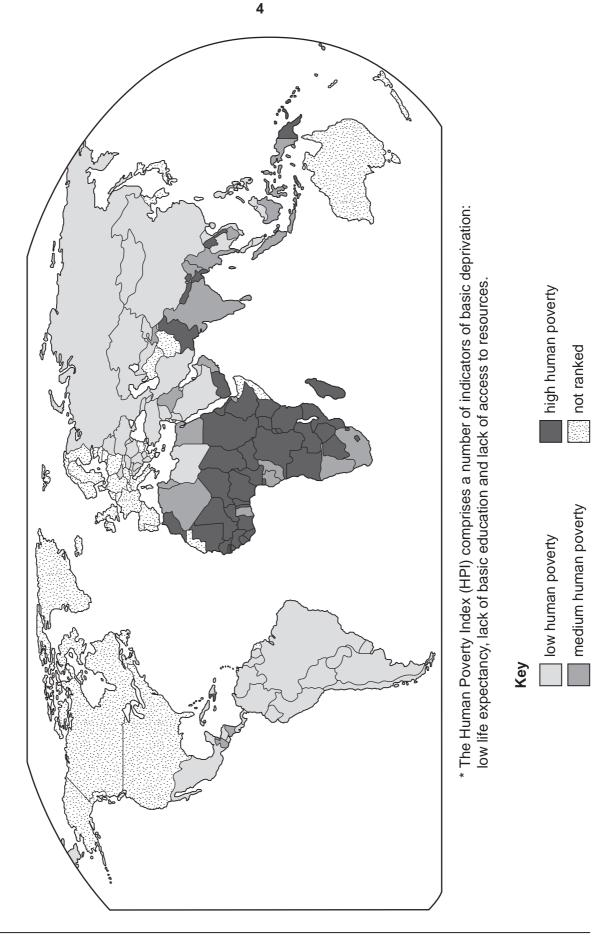


 ${^{\circ}\!\!\circ}_{\!\!\circ\!\!\circ}{^{\circ}}{^{\circ}} \text{ marked trail}$ 

- T wilderness trail starting point
- **HQ** park headquarters
- (c) campsite
- services
- (V) visitor centre

Fig. 4 for Question 7

Human Poverty Index\*, by country, 2008



Permission to reproduce items where third-party owned material protected by copyright is included has been sought and cleared where possible. Every reasonable effort has been made by the publisher (UCLES) to trace copyright holders, but if any items requiring clearance have unwittingly been included, the publisher will be pleased to make amends at the earliest possible opportunity.

University of Cambridge International Examinations is part of he Cambridge Assessment Group. Cambridge Assessment is the brand name of University of Cambridge Local Examinations Syndicate (UCLES), which is itself a department of the University of Cambridge.